

2nd Grade Fall Guided Review

Readiness Standard 3 - 1.NBT.3

Name	Date

Learning Target: I will compare numbers to 99.

1.	Which sign compares the two numbers? $82 _ 76$
\bigcirc	> 0 < 0 =
2.	Which sign compares the two numbers? $67 - 89$
\bigcirc	> 0 < 0 =
3.	Which sign compares the two numbers? $24 - 42$
\bigcirc	> 0 < 0 =



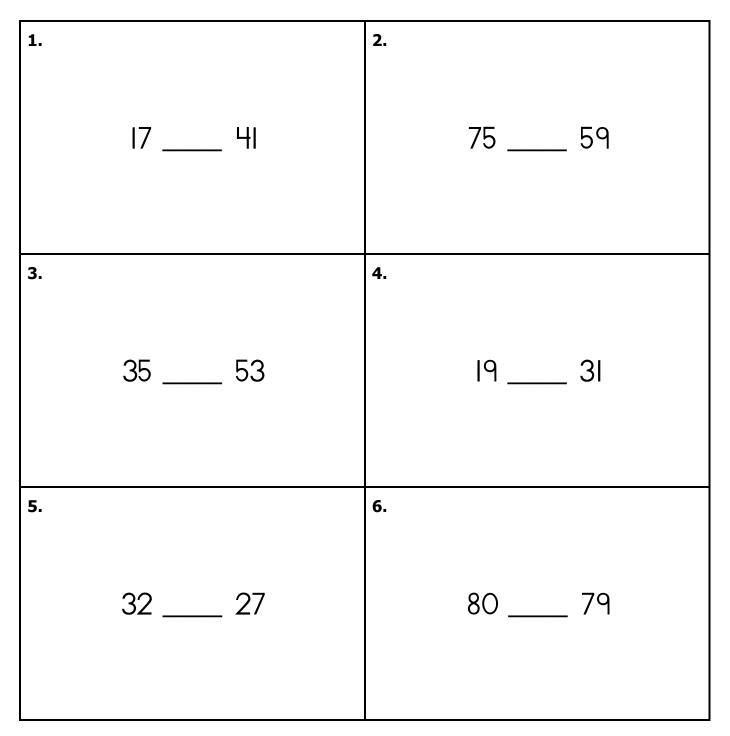
Quick Check - Form A

2nd Grade - Readiness Standard 3 - 1.NBT.3

Name_____

Date_____

Learning Target: I will compare numbers to 99.





Growth Chart

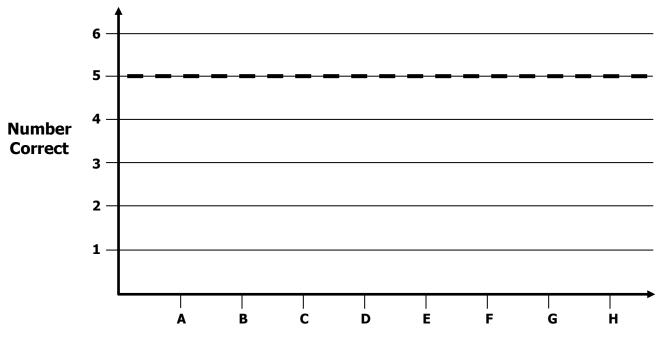
2nd Grade - Readiness Standard 3 - 1.NBT.3

Name

Date____

Learning Target: I will compare numbers to 99.

Goal: 5 out of 6 correct



Quick Check Form

Intervention	Date	Score
Session 1:		
Session 2:		
Session 3:		
Session 4:		
Session 5:		
Session 6:		
Session 7:		
Session 8:		



Session 2: Guided Practice (We Do)

Materials:

- Base-Ten Blocks (10 tens and 10 ones per student)
- Place-Value Cards

We Do Together: (Teacher Actions)

- Say the comparison statement and write the answer if you know it.
- Use base-ten blocks and place-value cards to compare the two numbers or check your work.

1.	49 72	2. 63 36	
3.	82 49	4. 68 <u>7</u> 0	

You Do Together: (As a class, or in small groups)

> Students take turns leading and repeat the steps to compare numbers to 99.

5.	48 84	6.	57 62
7.	54 59	8.	81 90
9.	29 41	10.	80 79



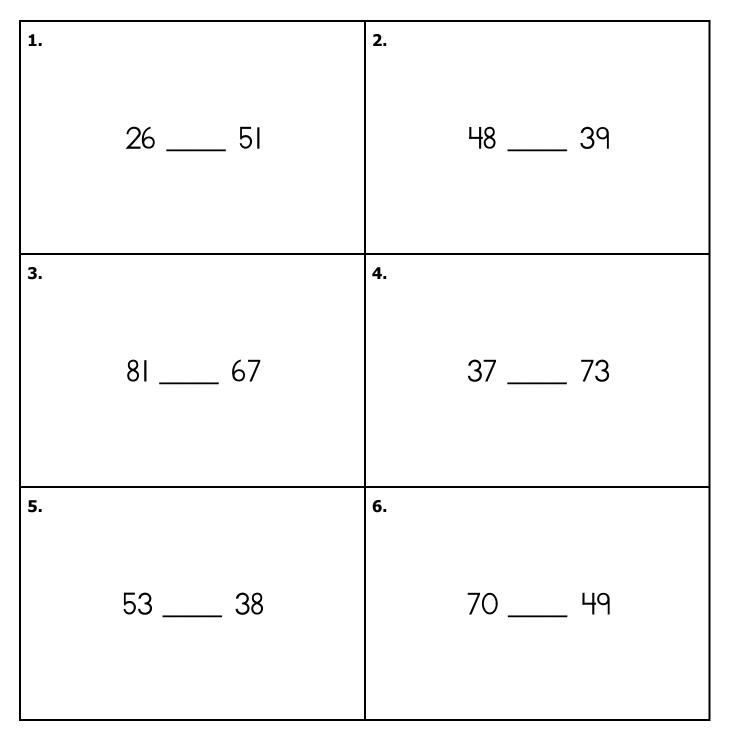
Quick Check - Form B

2nd Grade - Readiness Standard 3 - 1.NBT.3

Name_____

Date_____

Learning Target: I will compare numbers to 99.



Session 3: Guided Practice (We Do)

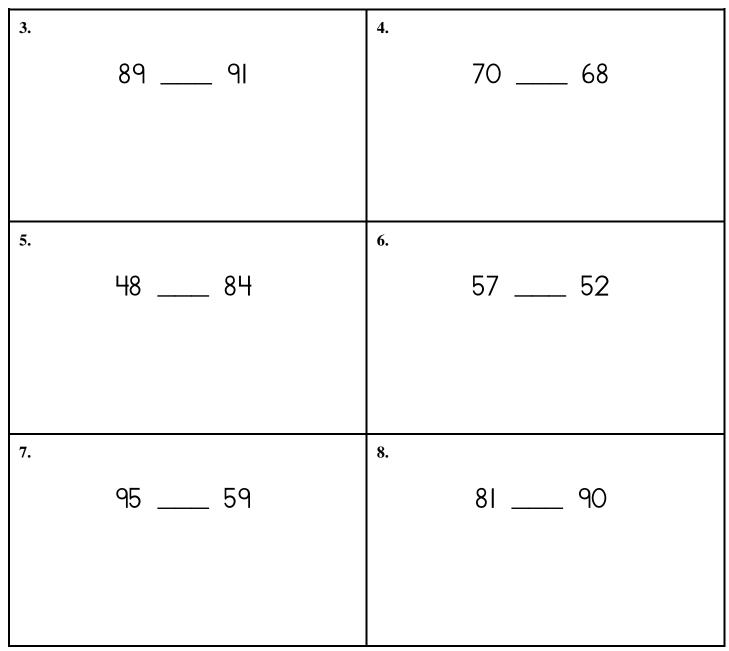
- Say the comparison statement and write the answer if you know it.
- > Use base-ten drawings and expanded notation to compare the two numbers or check your work.

1.	39 62	2.	57 75
3.	28 61	4.	43 35



Session 3: Guided Practice (We Do - Continued)

You Do Together: (As a class, or in small groups)





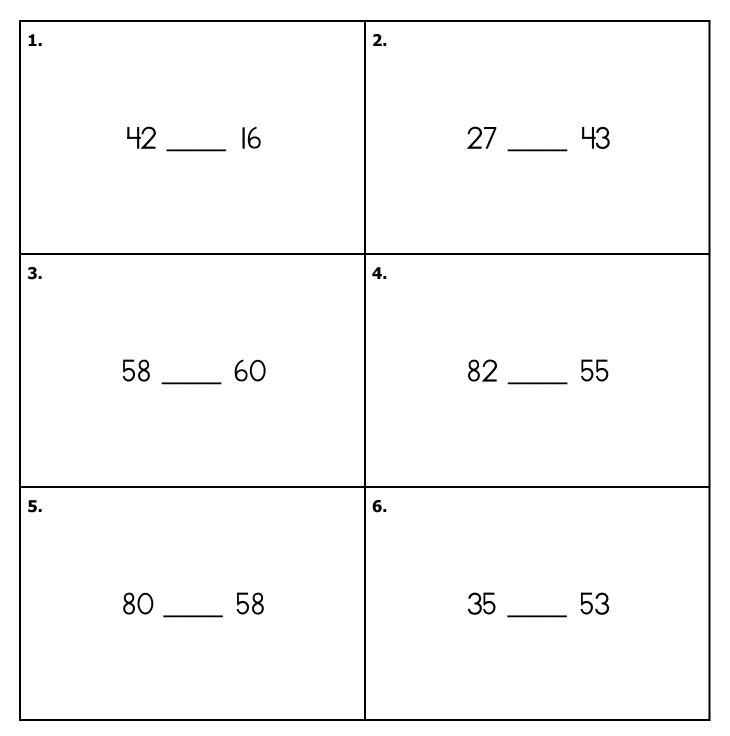
Quick Check - Form C

2nd Grade - Readiness Standard 3 - 1.NBT.3

Name_____

Date_____

Learning Target: I will compare numbers to 99.



Session 4: Guided Practice (We Do)

- Say the comparison statement and write the answer if you know it.
- > Use expanded notation to compare the two numbers or check your work.

1.	43 62	2.	81 19
3.	73 29	4.	25 52



Session 4: Guided Practice (We Do - Continued)

You Do Together: (As a class, or in small groups)

5.	39 41	6.	70 58
7.	26 62	8.	50 61
9.	93 29	10.	81 90



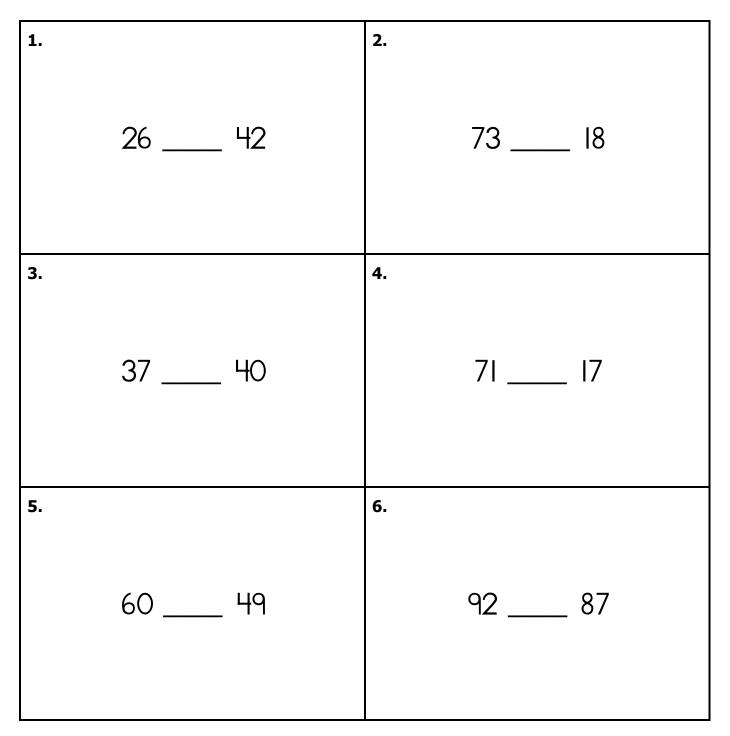
Quick Check - Form D

2nd Grade - Readiness Standard 3 - 1.NBT.3

Name_____

Date_____

Learning Target: I will compare numbers to 99.



Session 5: Guided Practice (We Do)

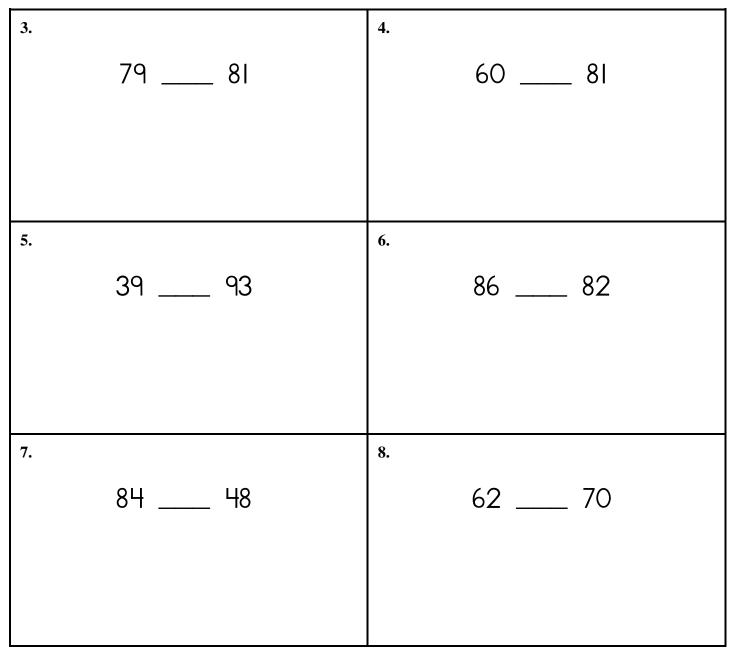
- Say the comparison statement and write the answer if you know it.
- > Use base-ten drawings and expanded notation to compare the two numbers or check your work.

1.	48 73	2.	62 26
3.	29 52	4.	63 37



Session 5: Guided Practice (We Do - Continued)

You Do Together: (As a class, or in small groups)





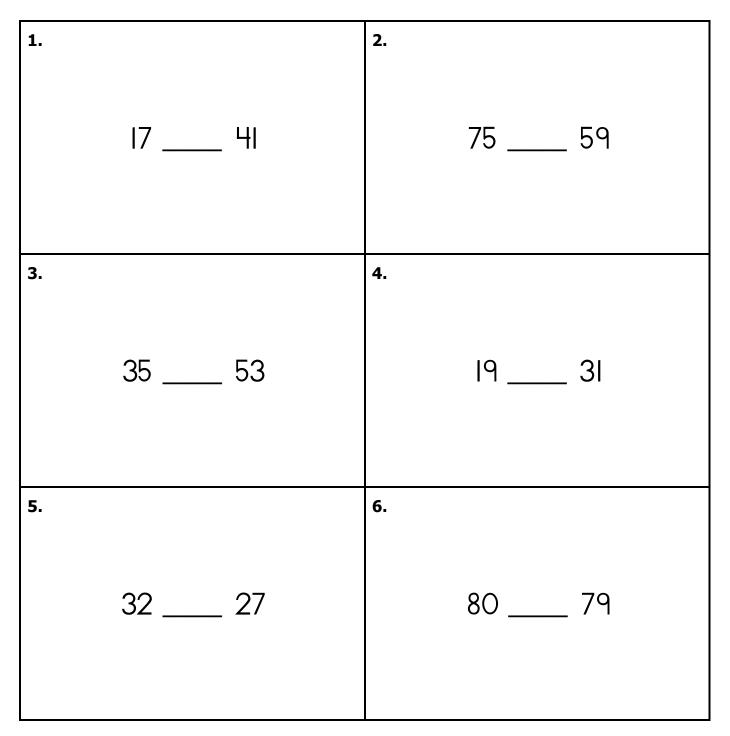
Quick Check - Form E

2nd Grade - Readiness Standard 3 - 1.NBT.3

Name_____

Date_____

Learning Target: I will compare numbers to 99.



Session 6: Guided Practice (We Do)

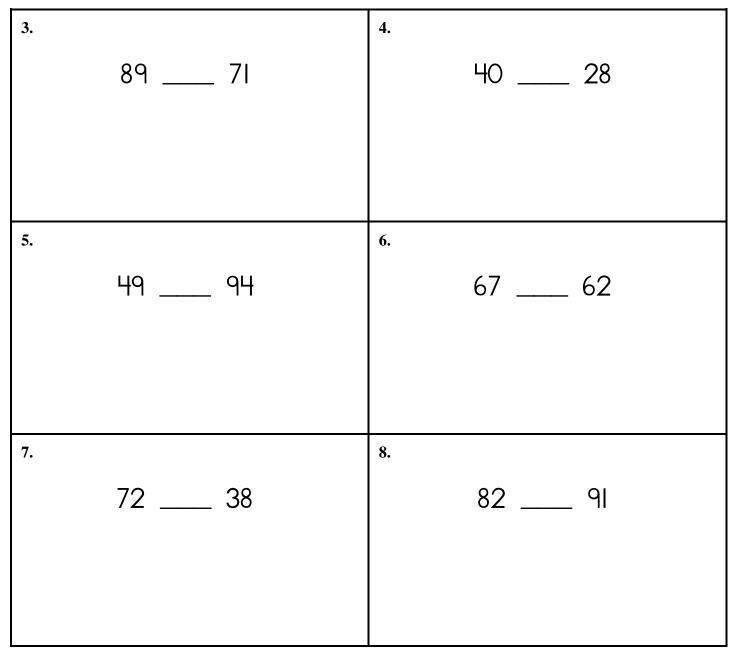
- Say the comparison statement and write the answer if you know it.
- > Use base-ten drawings and expanded notation to compare the two numbers or check your work.

1.	38 63	2.	47 74
3.	29 7I	4.	25 34



Session 6: Guided Practice (We Do - Continued)

You Do Together: (As a class, or in small groups)





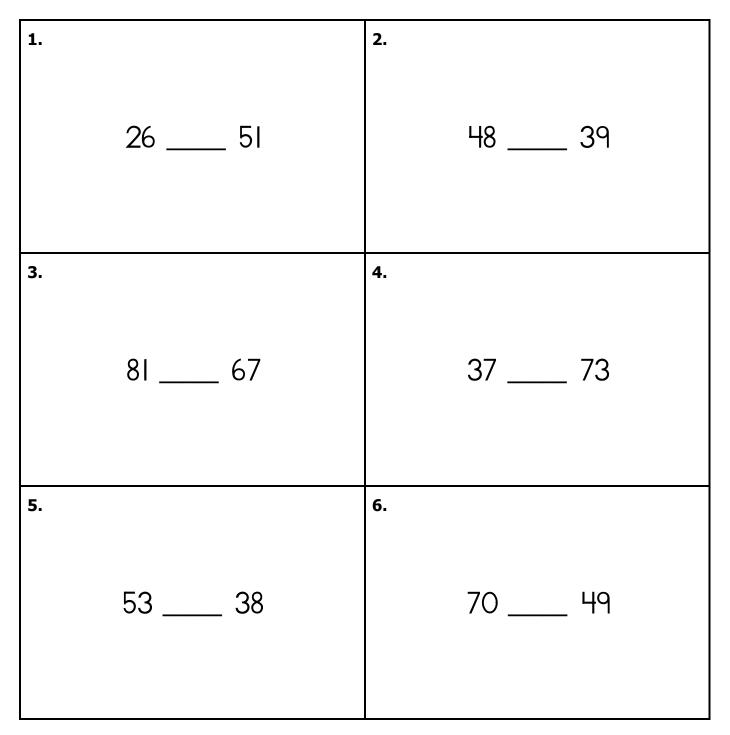
Quick Check - Form F

2nd Grade - Readiness Standard 3 - 1.NBT.3

Name_____

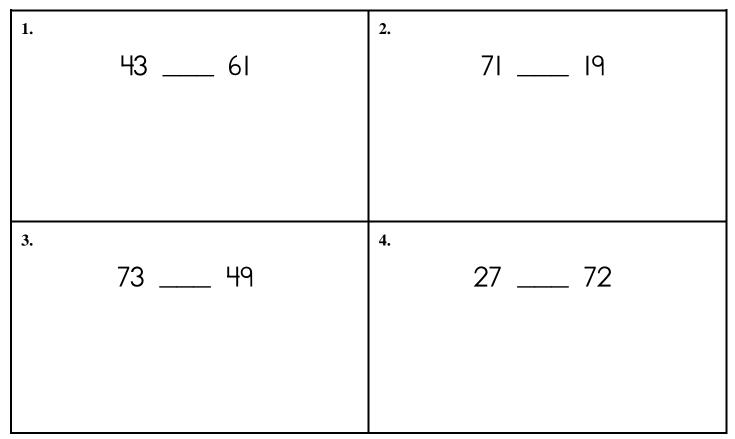
Date_____

Learning Target: I will compare numbers to 99.



Session 7: Guided Practice (We Do)

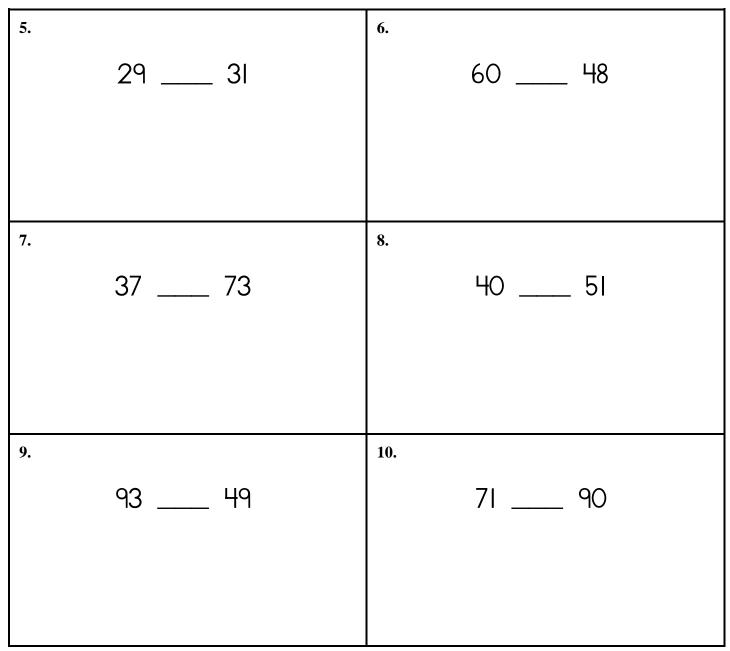
- Say the comparison statement and write the answer if you know it.
- > Use expanded notation to compare the two numbers or check your work.





Session 7: Guided Practice (We Do - Continued)

You Do Together: (As a class, or in small groups)





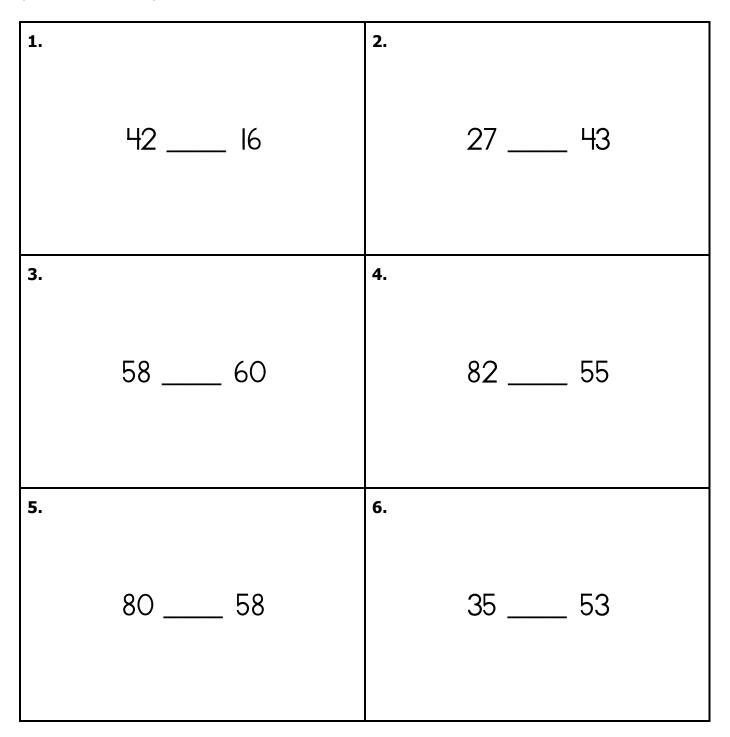
Quick Check - Form G

2nd Grade - Readiness Standard 3 - 1.NBT.3

Name_____

Date_____

Learning Target: I will compare numbers to 99.



Session 8: Guided Practice (We Do)

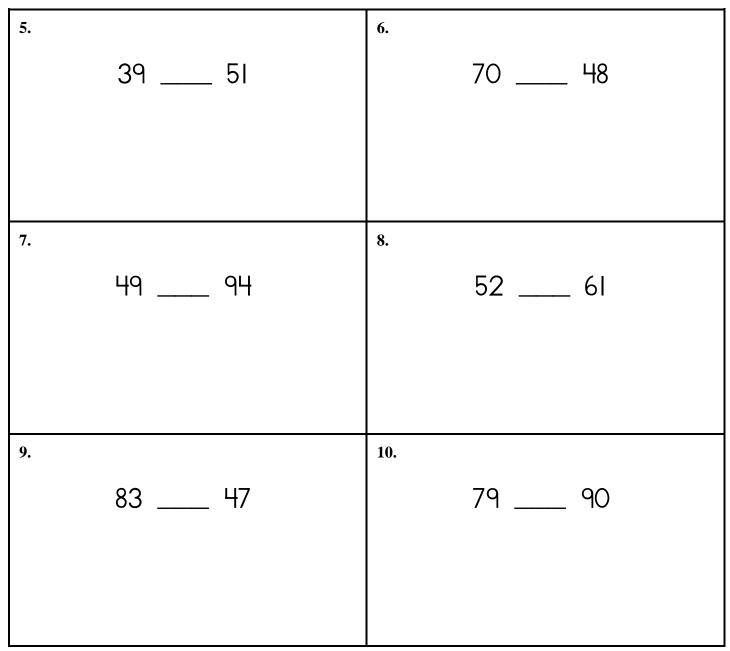
- Say the comparison statement and write the answer if you know it.
- > Use expanded notation to compare the two numbers or check your work.

1.	53 62	2.	61 19
3.	72 29	4.	27 72



Session 8: Guided Practice (We Do - Continued)

You Do Together: (As a class, or in small groups)





Quick Check - Form H

2nd Grade - Readiness Standard 3 - 1.NBT.3

Name_____

Date_____

Learning Target: I will compare numbers to 99.

