

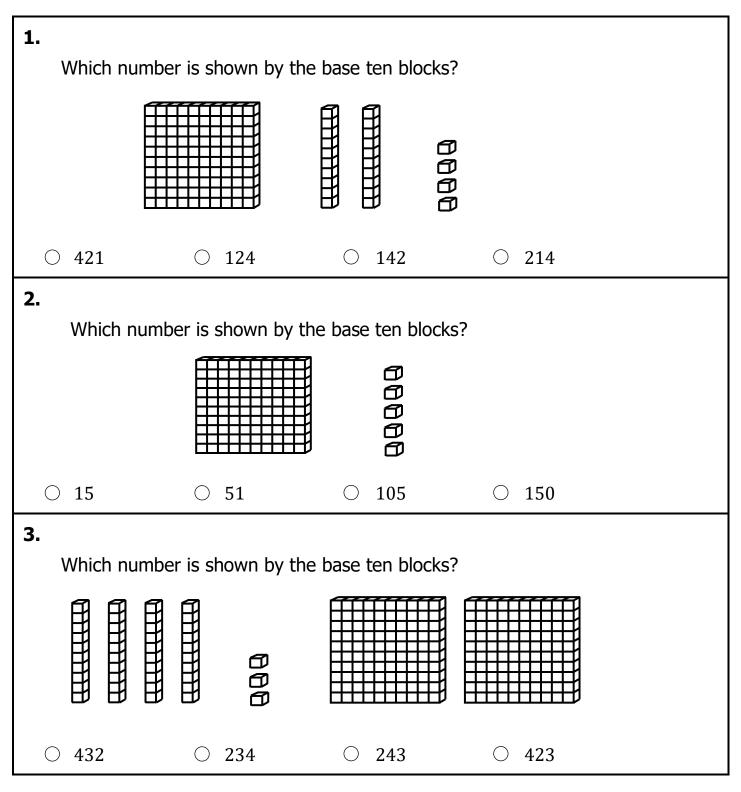
3rd Grade Fall Guided Review

Readiness Standard 1 - 2.NBT.3

Name

Date

Learning Target: I will identify numbers to 1,000.





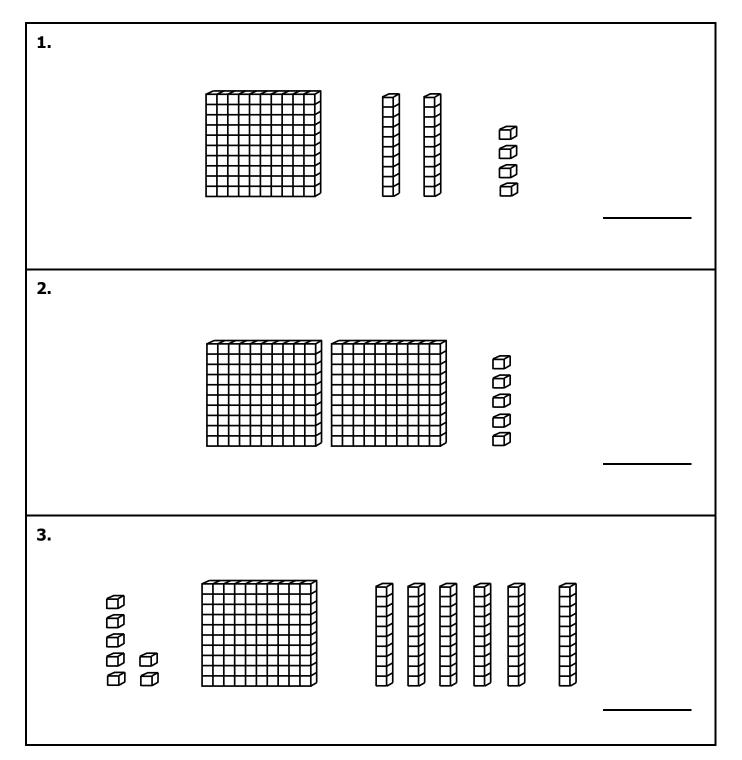
Quick Check - Form A

3rd Grade - Readiness Standard 1 - 2.NBT.3

Name

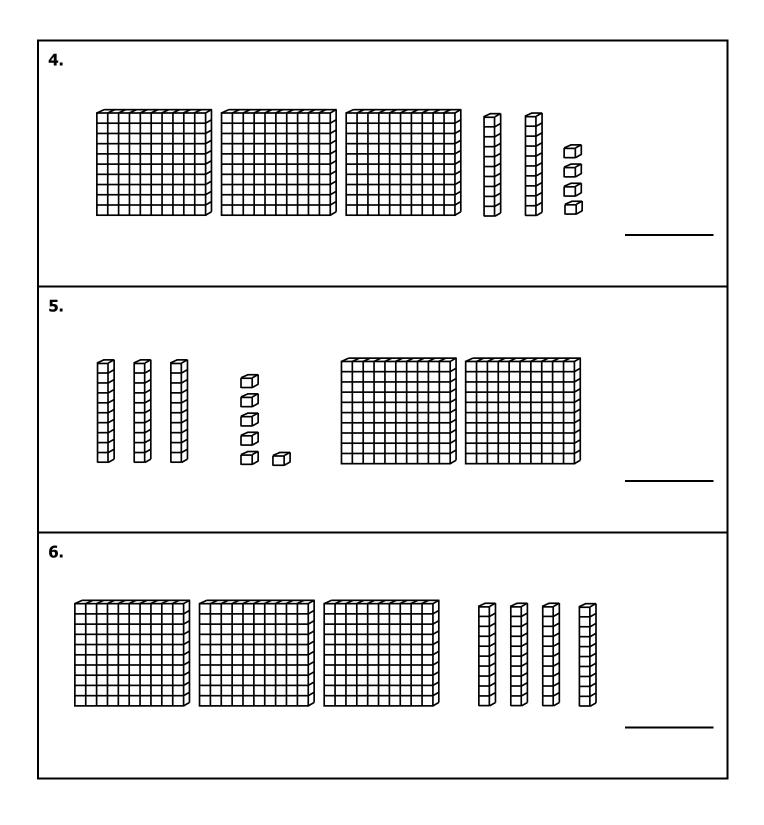
Date _____

Learning Target: I will identify numbers to 1,000.





Quick Check - Form A





Growth Chart

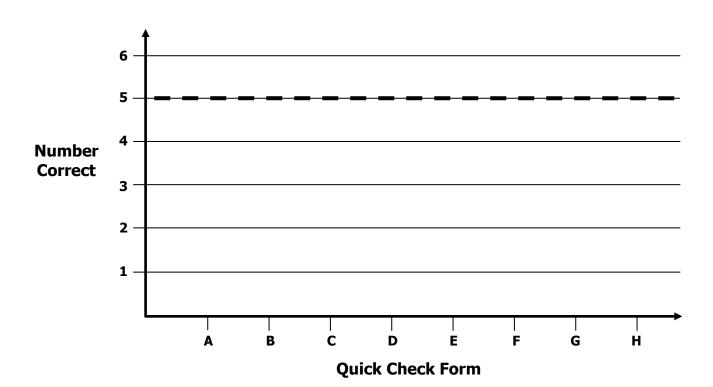
3rd Grade - Readiness Standard 1 - 2.NBT.3

Name

Date

Learning Target: I will identify numbers to 1,000.

Goal: 5 out of 6 correct



Intervention	Date	Score
Session 1:		
Session 2:		
Session 3:		
Session 4:		
Session 5:		
Session 6:		
Session 7:		
Session 8:		



Session 2: Guided Practice (We Do)

3rd Grade - Readiness Standard 1 - 2.NBT.3

Learning Target: I will identify numbers to 1,000

Materials:

- 1 Guided Practice handout per student.
- 1 set of Place-Value cards per student.
- > 1 set of Place-Value blocks per student. (10 hundreds, 10 tens, and 10 ones)

We Do Together: (Teacher Actions)

- > Use base-ten blocks to build the mystery number.
- > Then, build and say the expanded and standard form the mystery number.

Supporting Math Talk:

- > The mystery number has ____ hundreds, ____ tens and ____ ones.
- > The expanded form of the number is $_00 + _0 + _$.
- And, the standard form of the number is ____.

1.

What number can be shown using 2 ones, 6 hundreds and 5 tens?

2.

What number can be shown using 4 tens, 9 ones, and 7 hundreds?

3.

What number can be shown using 4 hundreds, 3 ones, and 5 tens?

4.

What number can be shown using 7 ones, 2 tens, and 5 hundreds?



Session 2: Guided Practice (We Do – Cont.)

3rd Grade - Readiness Standard 1 - 2.NBT.3

You Do Together: (As a class, or in small groups)

Students take turns leading to find the mystery number using base-ten blocks and place-value cards.

Supporting Math Talk:

- The mystery number has ____ hundreds, ____ tens and ____ ones.
- The expanded form of the number is _00 + _0 + _
- And, the standard form of the number is _ _ _

5.

What number can be shown using 7 ones, 4 hundreds and 5 tens?

6.

What number can be shown using 4 tens, 3 ones, and 6 hundreds?

7.

What number can be shown using 3 hundreds, 8 ones, and 2 tens?

8.

What number can be shown using 6 ones, 4 tens, and 5 hundreds?

9.

What number can be shown using 4 hundreds, 9 tens, and 3 ones?

10.

What number can be shown using 6 ones, 7 hundreds and 3 tens?



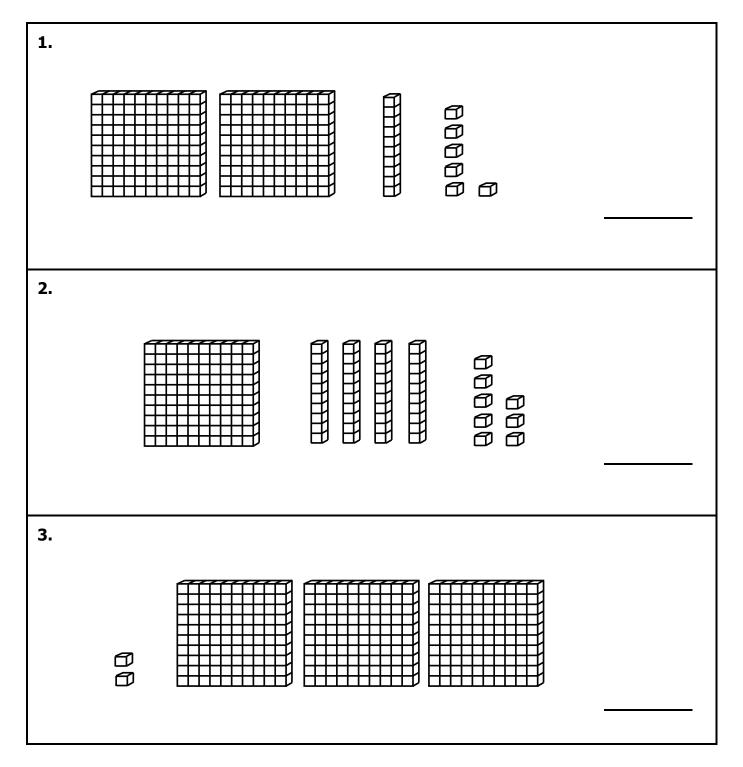
Quick Check - Form B

3rd Grade - Readiness Standard 1 - 2.NBT.3

Name

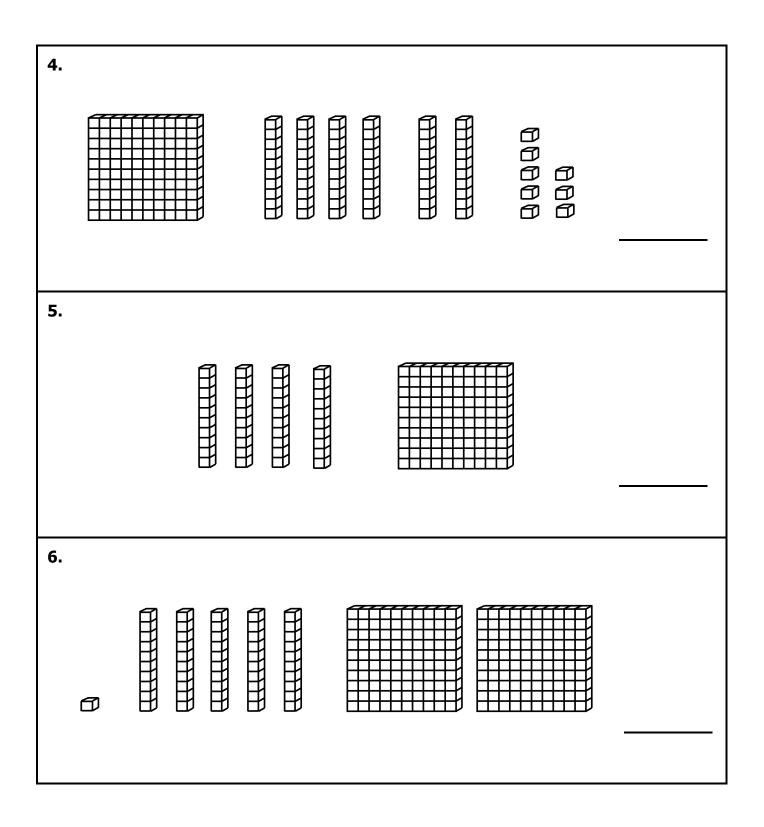
Date _____

Learning Target: I will identify numbers to 1,000.





Quick Check - Form B





Name

Learning Target: I will identify numbers to 1,000

3rd Grade - Readiness Standard 1 - 2.NBT.3

Session 3: Guided Practice (We Do)

We Do Together: (Teacher Actions)

- > Use math drawings to build the mystery number.
- > Then, write and say the expanded and standard form the mystery number

Supporting Math Talk:

- > The mystery number has ____ hundreds, ____ tens and ____ ones.
- > The expanded form is ____ and the standard form of the number is ____.

1.	What number can be shown using 3 hundreds, 6 ones and 4 tens?	
2.	What number can be shown using 8 tens, 2 hundreds and 5 ones?	
3.	What number can be shown using 7 ones, 4 tens and 5 hundreds?	

٦



3rd Grade - Readiness Standard 1 - 2.NBT.3

Session 3: Guided Practice (We Do - Continued)

You Do Together: (As a class, or in small groups)

Students take turns leading to find the mystery number using math drawings and the expanded form.

4.	What number can be shown using 6 tens, 3 hundreds and 4 ones?
5.	What number can be shown using 5 ones, 4 tens and 2 hundreds?
5.	
_	
6.	What number can be shown using 5 hundreds, 7 ones and 4 tens?



Quick Check - Form C

3rd Grade - Readiness Standard 1 - 2.NBT.3

Name

Date____

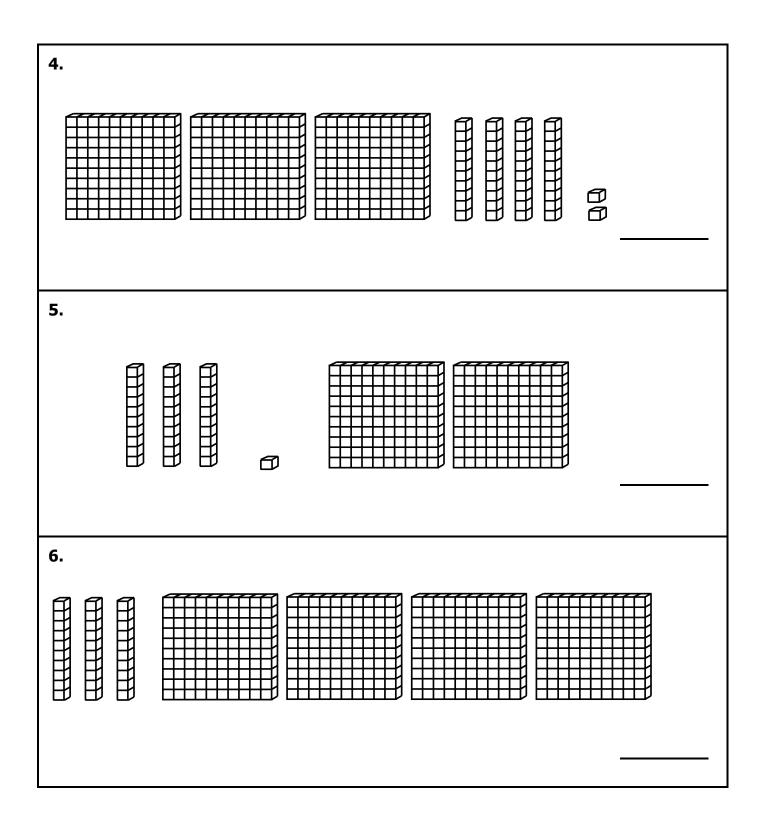
Learning Target: I will identify numbers to 1,000.

Directions: Write each number shown by the base ten blocks. (Work time: 3 minutes)

1.			
2.			
3.	0000		



Quick Check - Form C





Session 4: Guided Practice (We Do)

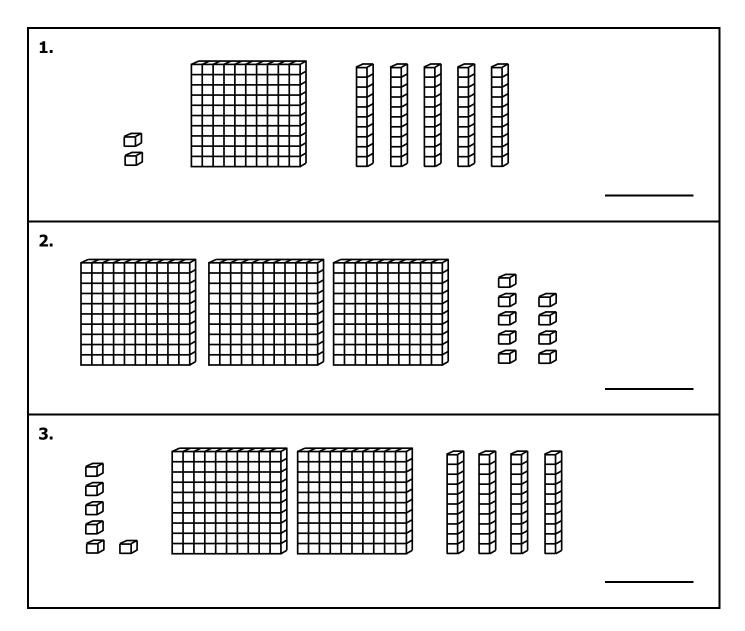
We Do Together: (Teacher Actions)

> For each number shown below, write and say the standard form or the number if you know it.

> Use the expanded form of the number to check your answer or to find your answer.

Supporting Math Talk:

- > The number has ____ hundreds, ____ tens and ____ ones.
- > The expanded form of the number is ____ and the standard form is ____.





3rd Grade - Readiness Standard 1 - 2.NBT.3

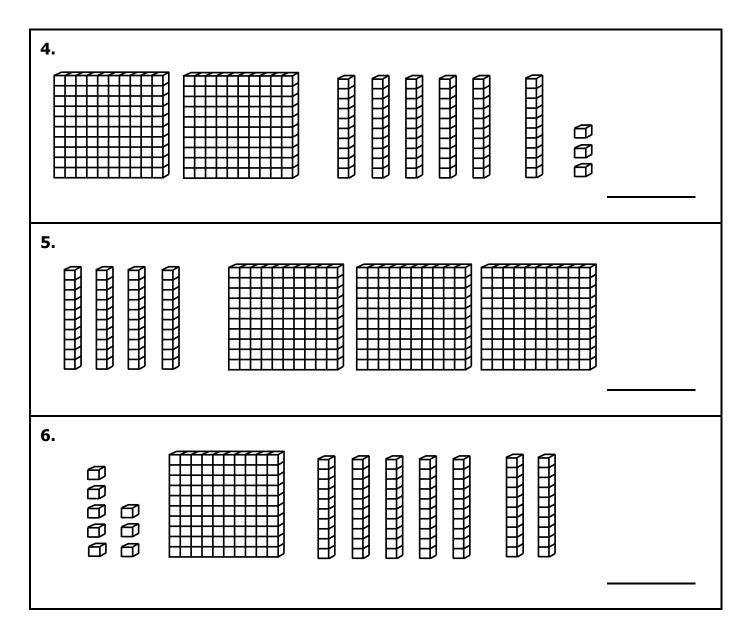
Session 4: Guided Practice (We Do - Continued)

You Do Together: (As a class, or in small groups)

Students take turns leading to find the standard form of each number shown below.

Supporting Math Talk:

- The number has ____ hundreds, ____ tens and ____ ones.
- > The expanded form of the number is ____ and the standard form is ____.





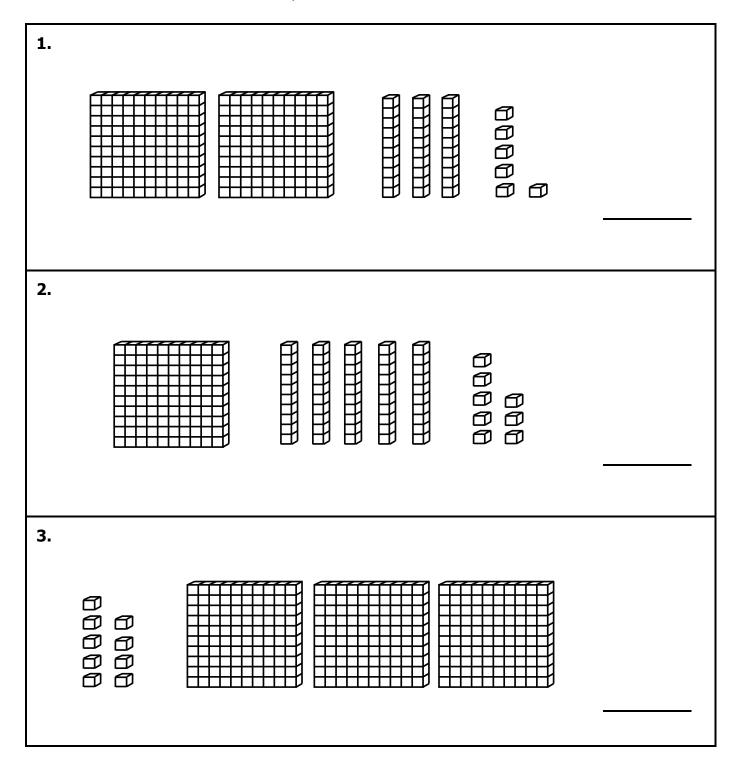
Quick Check - Form D

3rd Grade - Readiness Standard 1 - 2.NBT.3

Name

Date _____

Learning Target: I will identify numbers to 1,000.





Quick Check - Form D

4.		
5.		
6 . 日日		



Name

Learning Target: I will identify numbers to 1,000

3rd Grade - Readiness Standard 1 - 2.NBT.3

Session 5: Guided Practice (We Do)

We Do Together: (Teacher Actions)

- > Use math drawings to build the mystery number.
- > Then, write and say the expanded and standard form the mystery number

Supporting Math Talk:

- > The mystery number has ____ hundreds, ____ tens and ____ ones.
- > The expanded form is ____ and the standard form of the number is ____.

1.	What number can be shown using 2 hundreds, 7 ones and 3 tens?
2.	What number can be shown using 7 tens, 4 hundreds and 6 ones?
3.	What number can be shown using 8 ones, 3 tens and 6 hundreds?

٦



Session 5: Guided Practice (We Do - Continued)

You Do Together: (As a class, or in small groups)

Students take turns leading to find the mystery number using math drawings and the expanded form.

4.	What number can be shown using 8 tens, 2 hundreds and 3 ones?
5.	What number can be shown using 7 ones, 5 tens and 2 hundreds?
6.	What number can be shown using 4 hundreds, 7 ones and 2 tens?



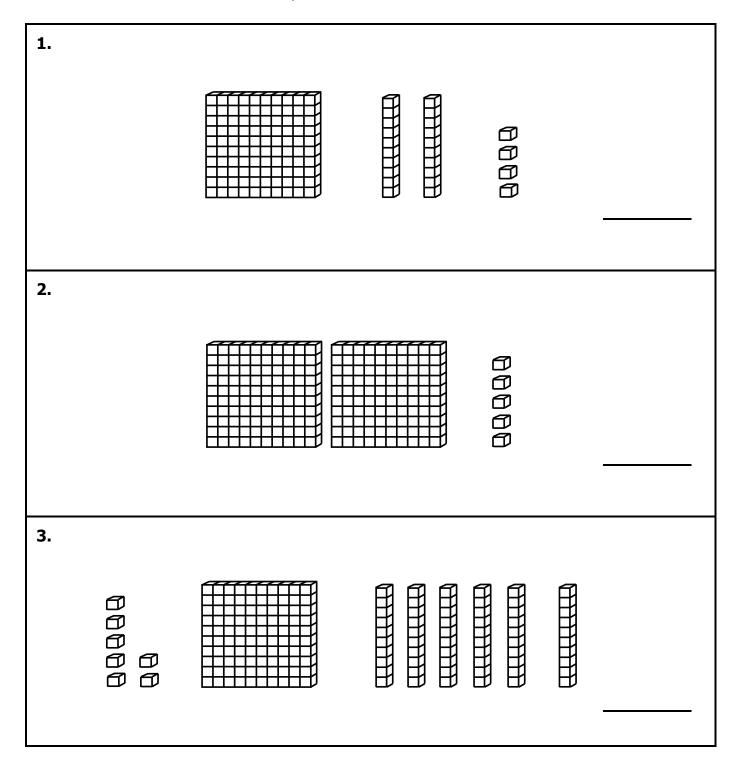
Quick Check - Form E

3rd Grade - Readiness Standard 1 - 2.NBT.3

Name

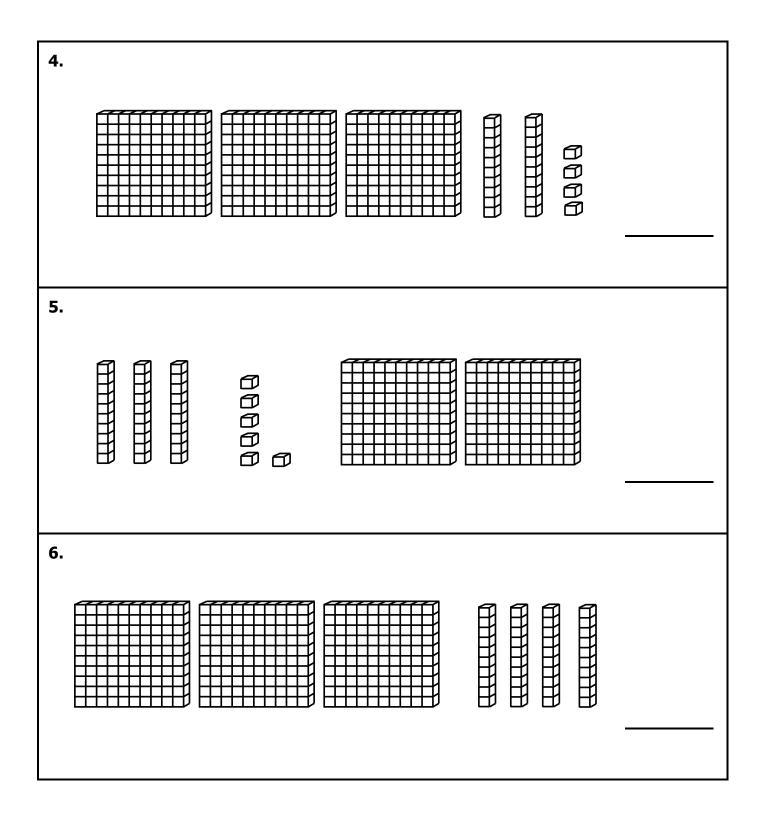
Date _____

Learning Target: I will identify numbers to 1,000.





Quick Check - Form E





Name

Learning Target: I will identify numbers to 1,000

3rd Grade - Readiness Standard 1 - 2.NBT.3

Session 6: Guided Practice (We Do)

We Do Together: (Teacher Actions)

- > Use math drawings to build the mystery number.
- > Then, write and say the expanded and standard form the mystery number

Supporting Math Talk:

- > The mystery number has ____ hundreds, ____ tens and ____ ones.
- > The expanded form is ____ and the standard form of the number is ____.

1.	What number can be shown using 4 hundreds, 5 ones and 6 tens?	
2.	What number can be shown using 9 tens, 3 hundreds and 4 ones?	
3.	What number can be shown using 9 ones, 5 tens and 4 hundreds?	

٦



3rd Grade - Readiness Standard 1 - 2.NBT.3

Session 6: Guided Practice (We Do - Continued)

You Do Together: (As a class, or in small groups)

Students take turns leading to find the mystery number using math drawings and the expanded form.

4.	What number can be shown using 7 tens, 4 hundreds and 6 ones?
5.	What number can be shown using 7 ones, 4 tens and 2 hundreds?
6.	What number can be shown using 4 hundreds, 8 ones and 7 tens?



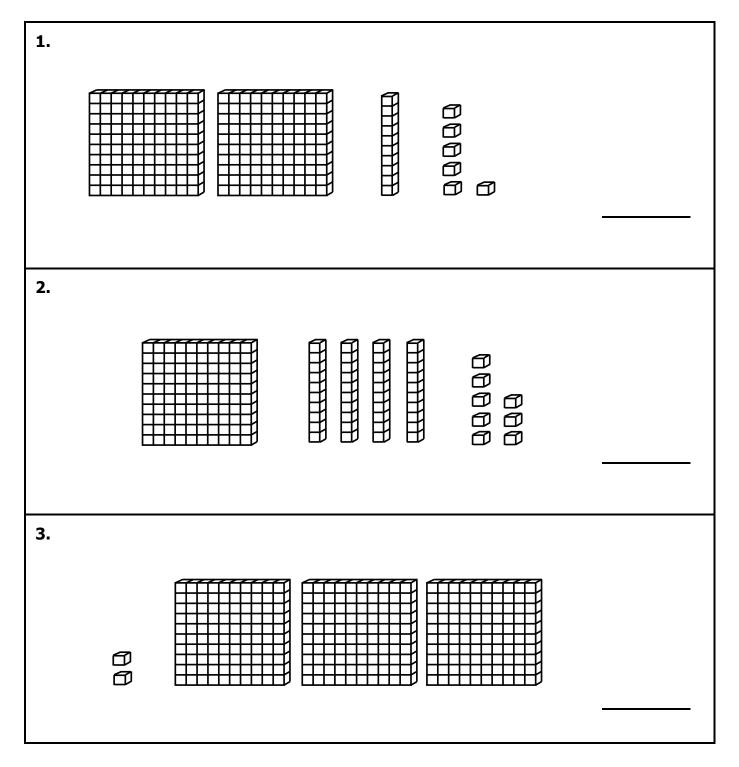
Quick Check - Form F

3rd Grade - Readiness Standard 1 - 2.NBT.3

Name

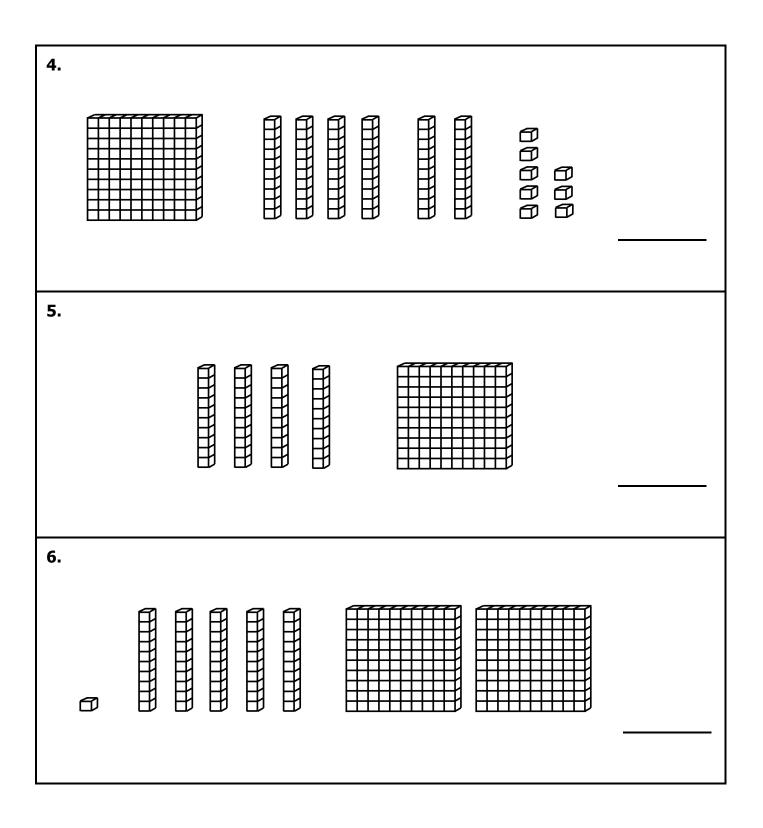
Date _____

Learning Target: I will identify numbers to 1,000.





Quick Check - Form F





3rd Grade - Readiness Standard 1 - 2.NBT.3

Session 7: Guided Practice (We Do)

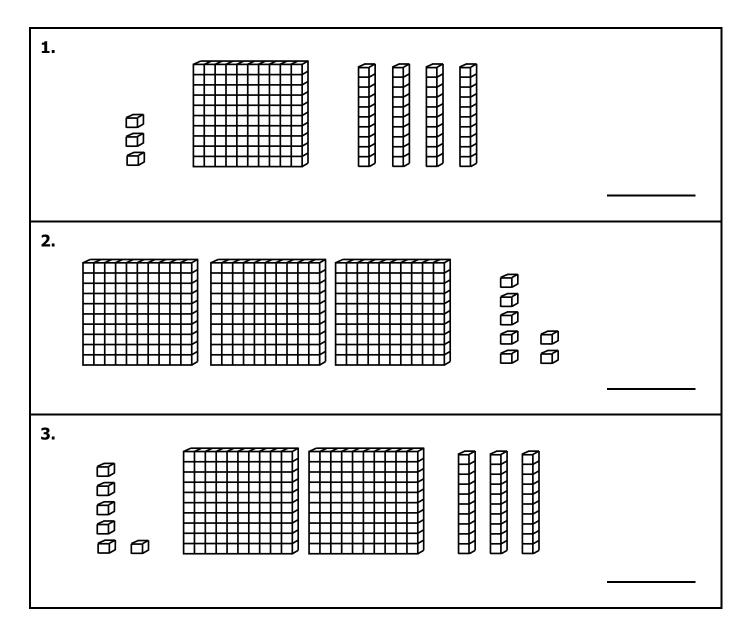
We Do Together: (Teacher Actions)

> For each number shown below, write and say the standard form or the number if you know it.

> Use the expanded form of the number to check your answer or to find your answer.

Supporting Math Talk:

- > The number has ____ hundreds, ____ tens and ____ ones.
- > The expanded form of the number is ____ and the standard form is ____.





3rd Grade - Readiness Standard 1 - 2.NBT.3

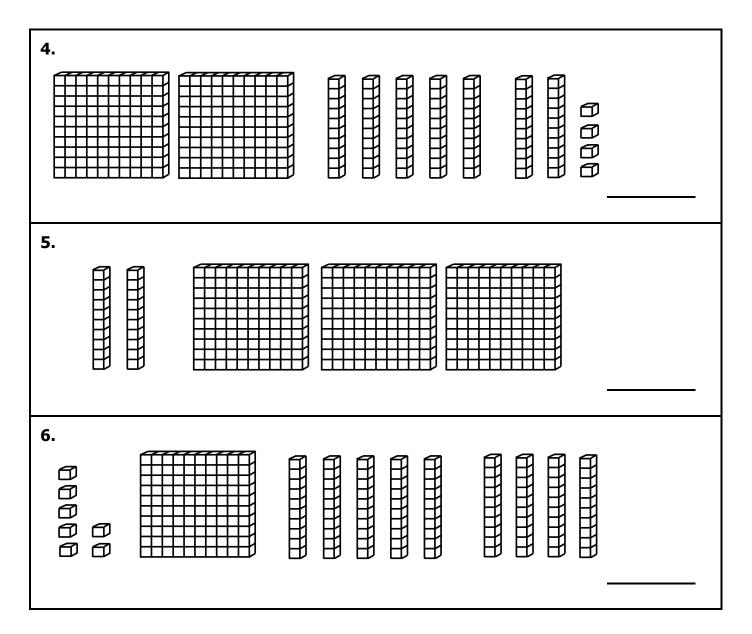
Session 7: Guided Practice (We Do - Continued)

You Do Together: (As a class, or in small groups)

Students take turns leading to find the standard form of each number shown below.

Supporting Math Talk:

- The number has ____ hundreds, ____ tens and ____ ones.
- > The expanded form of the number is ____ and the standard form is ____.





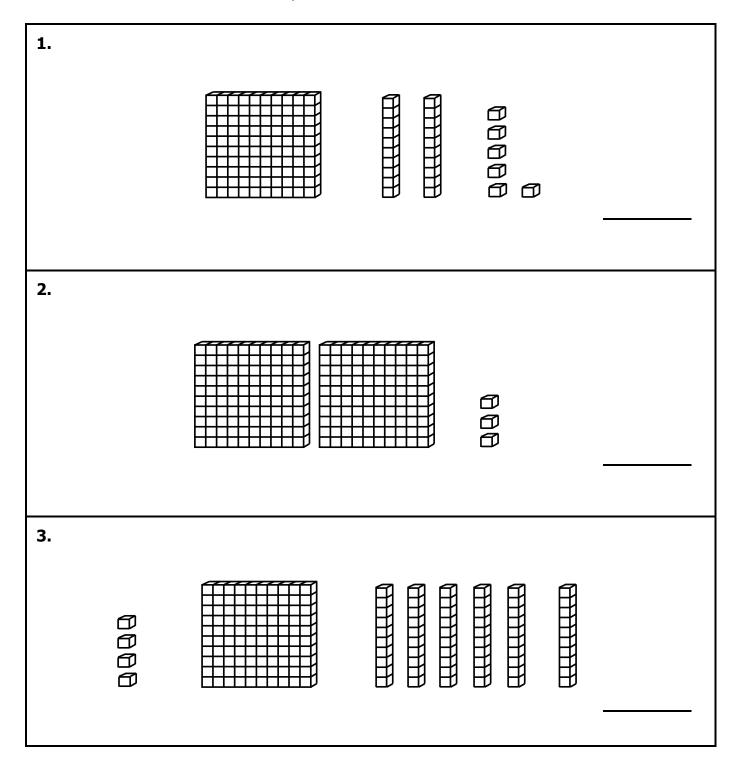
Quick Check - Form G

3rd Grade - Readiness Standard 1 - 2.NBT.3

Name

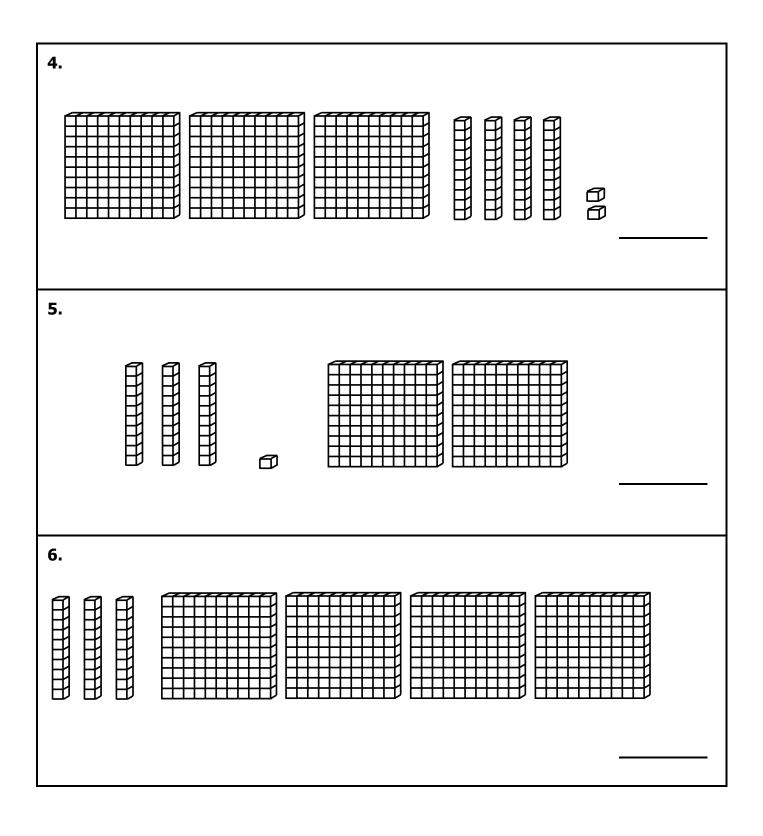
Date _____

Learning Target: I will identify numbers to 1,000.





Quick Check - Form G





3rd Grade - Readiness Standard 1 - 2.NBT.3

Session 8: Guided Practice (We Do)

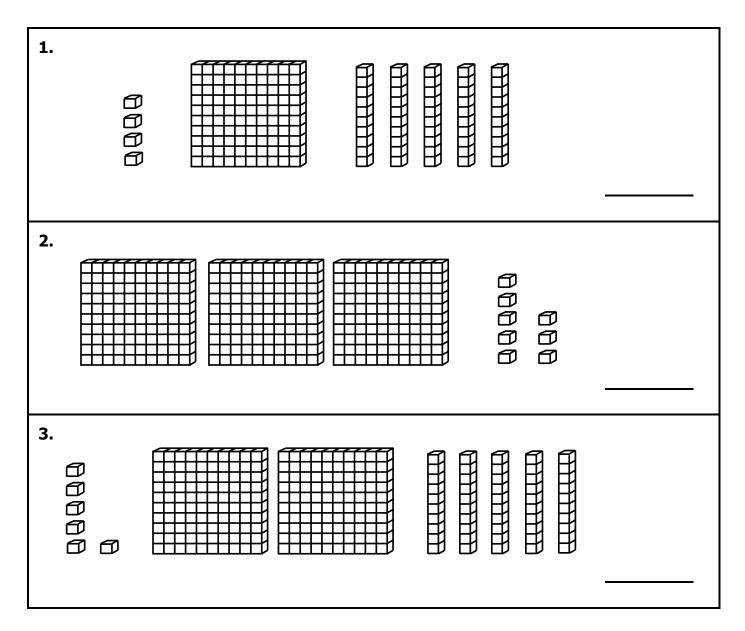
We Do Together: (Teacher Actions)

> For each number shown below, write and say the standard form or the number if you know it.

> Use the expanded form of the number to check your answer or to find your answer.

Supporting Math Talk:

- > The number has ____ hundreds, ____ tens and ____ ones.
- > The expanded form of the number is ____ and the standard form is ____.





3rd Grade - Readiness Standard 1 - 2.NBT.3

Session 8: Guided Practice (We Do - Continued)

You Do Together: (As a class, or in small groups)

Students take turns leading to find the standard form of each number shown below.

Supporting Math Talk:

- > The number has ____ hundreds, ____ tens and ____ ones.
- > The expanded form of the number is ____ and the standard form is ____.

4.						000			_
5.									_
6.									_



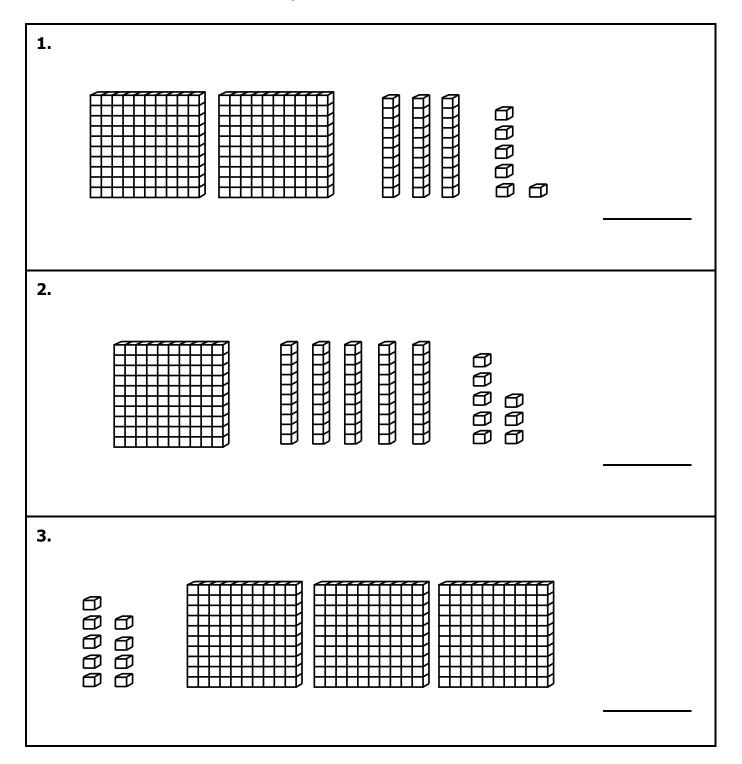
Quick Check - Form H

3rd Grade - Readiness Standard 1 - 2.NBT.3

Name

Date _____

Learning Target: I will identify numbers to 1,000.





Quick Check - Form H

