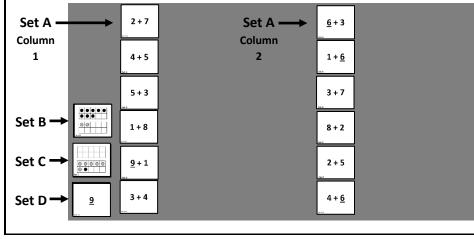




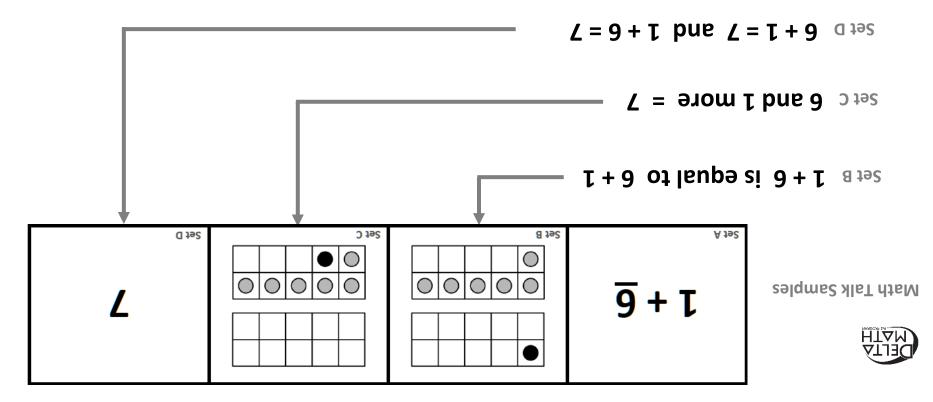
## Add to 10: Card Sort

Group size – 2 or 3 students

- 1 Shuffle each Set A, B, C and D. (Keep in separate piles)
- 2 Place all **Set A** cards face up in two columns.



- 3 Take turns, choose the top card from Set B, place it next to the matching card from Set A. Describe each match up.
- 4 Continue to take turns with **Set C** cards. Describe each match up.
- 5 Continue to take turns with Set D cards. Describe each match up.

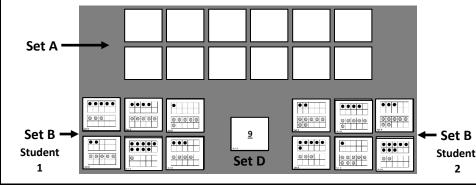


# DELTA


## Add to 10: Match-Up #1

Group size - 2 students

- 1 Shuffle Sets A, B and D. (Keep in separate piles)
- 2 Place all Set A cards face down.
- **3** Place 6 **Set B** cards face up for each player.
- 4 Place all **Set D** cards in one pile for both players.



- **5** Student 1, choose a card from **Set A** and flip it face up.
  - If a card from your Set B matches, describe the match and place the Set A card on top of it. Then, find and place the matching card from Set D on the pair.
  - If a card from your **Set B** <u>does not</u> match, flip the card back over to be face down.
- **6** Student 2 takes a turn. Continue taking turns. The player to make 6 matches wins the game.

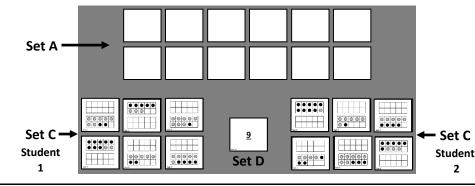


# DELTA

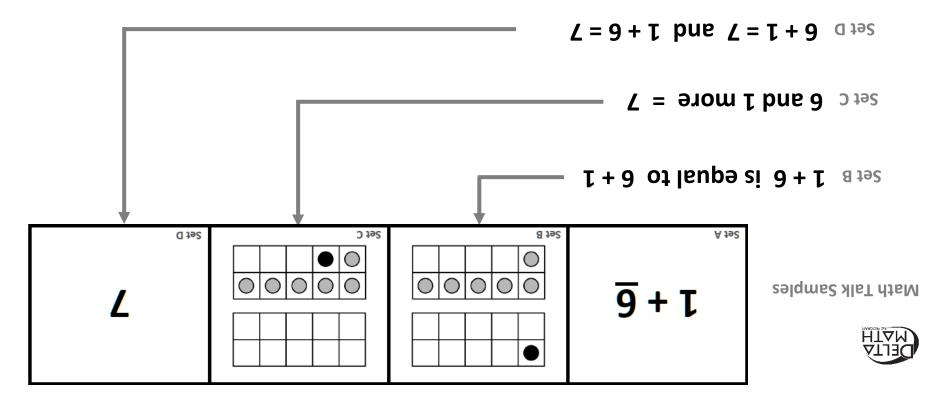
## Add to 10: Match-Up #2

Group size – 2 students

- 1 Shuffle Sets A, C and D. (Keep in separate piles)
- 2 Place all Set A cards face down.
- **3** Place 6 **Set C** cards face up for each player.
- 4 Place all **Set D** cards in one pile for both players.



- **5** Student 1, choose a card from **Set A** and flip it face up.
  - If a card from your Set C matches, describe the match and place the Set A card on top of it. Then, find and place the matching card from Set D on the pair.
  - If a card from your **Set C** <u>does not</u> match, flip the card back over to be face down.
- **6** Student 2 takes a turn. Continue taking turns. The player to make 6 matches wins the game.

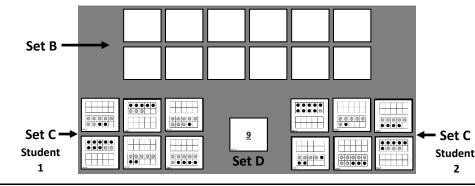




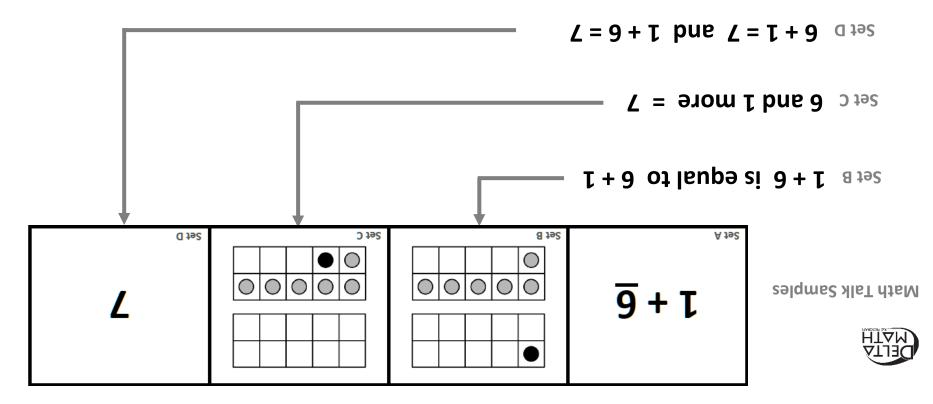
## Add to 10: Match-Up #3

Group size - 2 students

- 1 Shuffle Sets B, C and D. (Keep in separate piles)
- 2 Place all Set B cards face down.
- **3** Place 6 **Set C** cards face up for each player.
- 4 Place all **Set D** cards in one pile for both players.



- **5** Student 1, choose a card from **Set B** and flip it face up.
  - If a card from your Set C matches, describe the match and place the Set B card on top of it. Then, find and place the matching card from Set D on the pair.
  - If a card from your **Set C** <u>does not</u> match, flip the card back over to be face down.
- **6** Student 2 takes a turn. Continue taking turns. The player to make 6 matches wins the game.

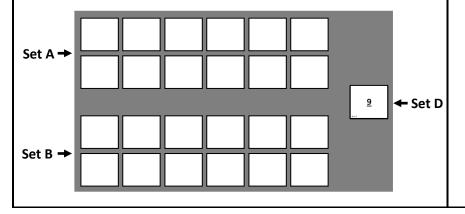




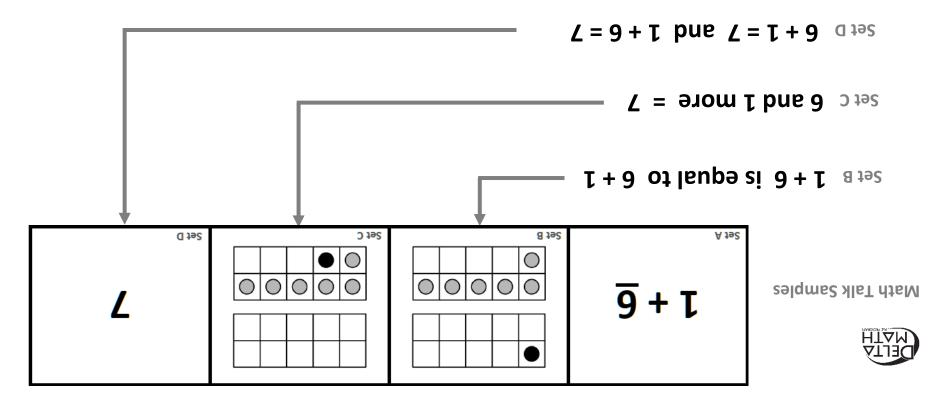
#### Add to 10: Concentration #1

Group Size – 2 or 3 Students

- 1 Shuffle Sets A, B and D. (Keep in separate piles)
- 2 Place all Set A cards and all Set B cards face down.
- **3** Place all **Set D** cards in one pile for both players.



- 4 Student 1, choose a card from **Set A** and flip it face up. Then, choose a card from **Set B** and flip it face up.
  - If the cards match, describe the match and keep both cards. Then, find the matching card from **Set D** and add it to the pair.
  - If the cards <u>do not</u> match, flip both cards back over.
- **5** Student 2 takes a turn. Continue taking turns. The player with the most matches wins the game.

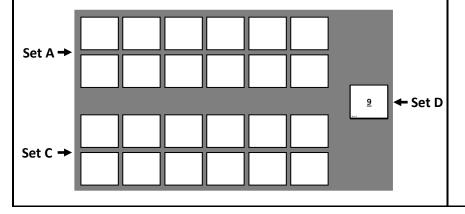




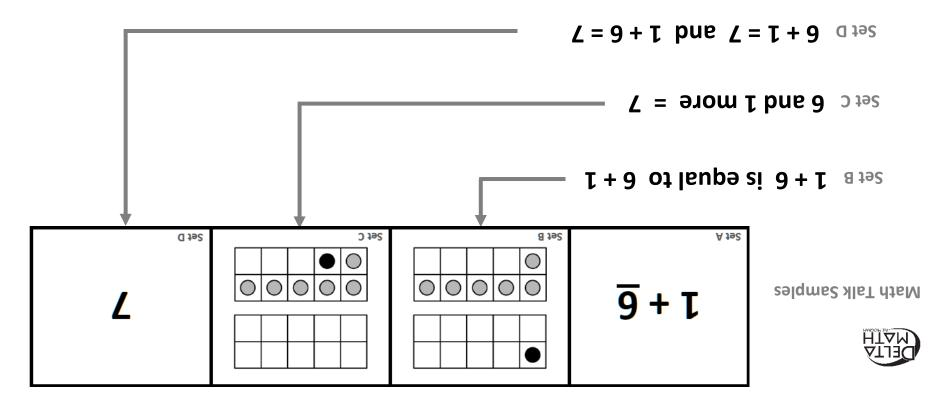
### Add to 10: Concentration #2

Group Size – 2 or 3 Students

- 1 Shuffle Sets A, C and D. (Keep in separate piles)
- 2 Place all Set A cards and all Set C cards face down.
- **3** Place all **Set D** cards in one pile for both players.



- 4 Student 1, choose a card from **Set A** and flip it face up. Then, choose a card from **Set C** and flip it face up.
  - If the cards match, describe the match and keep both cards. Then, find the matching card from **Set D** and add it to the pair.
  - If the cards <u>do not</u> match, flip both cards back over.
- **5** Student 2 takes a turn. Continue taking turns. The player with the most matches wins the game.

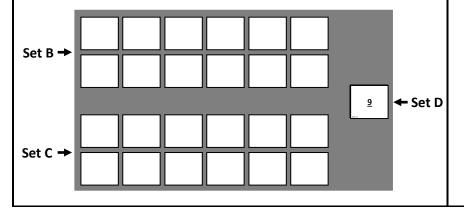




#### Add to 10: Concentration #3

Group Size – 2 or 3 Students

- **1** Shuffle **Sets B, C and D.** (Keep in separate piles)
- 2 Place all Set B cards and all Set C cards face down.
- **3** Place all **Set D** cards in one pile for both players.



- 4 Student 1, choose a card from **Set B** and flip it face up. Then, choose a card from **Set C** and flip it face up.
  - If the cards match, describe the match and keep both cards. Then, find the matching card from **Set D** and add it to the pair.
  - If the cards <u>do not</u> match, flip both cards back over.
- **5** Student 2 takes a turn. Continue taking turns. The player with the most matches wins the game.